



**REGISTRATION** 

**CONTEXT** 

# TAKING WOOD FURTHER

#### Dear Supplier,

With the fast-changing digital age, it is more and more important to continuously evolve, therefore it is our vision in procurement to have a digitalized, modern end-to-end buying experience, that allows us to optimize our value together.

Sonae Arauco has implemented a world class e-procurement solution from SAP Ariba.

SAP Ariba is an online solution that allows Sonae Arauco and its suppliers to collaborate online and facilitate the sourcing process.

The Ariba Network is the interface which makes it easy for Sonae Arauco and its suppliers to collaborate in a transparent way, strengthen relationships and discover new business opportunities.

It enables and simplifies the exchange of information between the Sonae Arauco procurement team and the sellers ensuring a fair but competitive environment.

The supplier access to event participation using an Ariba Network account is free of charges.



**REGISTRATION** 

SUPPLIER INVITATION



**REGISTRATION** 

SUPPLIER INVITATION

Once Sonae Arauco sends the registration invitation, the Supplier will receive an email notification.

Click in the link.



SO	n	0	G	9	7	a	(**	1	
	8 8		100		1.4	8-8	Same		

Taking wood further

Dear supplier,

We are inviting you to complete the registration process as a supplier.

If Dummy Vendor SAP 2 already has an account with Ariba Network, please <u>Click Here</u> to sign in using your username and password.

Otherwise, please Click Here to create your new account.

If you have questions about this process, depending on the country, contact via e-mail at <a href="mailto:zentraleinkauf@sonaearauco.com">zentraleinkauf@sonaearauco.com</a> for Germany, at <a href="mailto:compras.es@sonaearauco.com">compras.es@sonaearauco.com</a> for Spain or at <a href="mailto:compras.es@sonaearauco.com">compras.es@sonaearauco.com</a> for Portugal.

Best regards, SONAE ARAUCO

www.sonaearauco.com

You are receiving this email because your customer, SONAE ARAUCO, has identified you as the appropriate contact for this correspondence. If you are not the correct contact, please contact SONAE ARAUCO.

**REGISTRATION** 

SUPPLIER ACCESS



**REGISTRATION** 

# SUPPLIER ACCESS

#### Welcome, Contact Supplier

SONAE > ARAUCO

Have a question? Click here to see a Quick Start guide.

Sign up as a supplier with Sonae Arauco Portugal Lda - TEST on SAP Ariba.

Sonae Arauco Portugal Lda - TEST uses SAP Ariba to manage procurement activities.

Create an SAP Ariba supplier account and manage your response to procurement activities required by Sonae Arauco Portugal Lda - TEST.



About Ariba Network

Already have an account?

The Ariba Network is your entryway to all your Ariba seller solutions. You now have a single location to manage all of your customer relationships and supplier activities regardless of which Ariba solution your customers are using. Once you have completed the registration, you will be able to:

- · Respond more efficiently to your customer requests
- . Work more quickly with your customers in all stages of workflow approval
- . Strengthen your relationships with customers using an Ariba Network solution
- · Review pending sourcing events for multiple buyers with one login
- · Apply your Company Profile across Ariba Network, Ariba Discovery and Ariba Sourcing activities

Moving to the Ariba Network allows you to log into a single location to manage:

- · All your Ariba customer relationships
- · All your event actions, tasks and transactions
- · Your profile information
- All your registration activities
- · Your contact and user administrative tasks

Click **Log in** if you already have an Ariba Network account.

Click **Sign up** if you need to create your Ariba Network account.

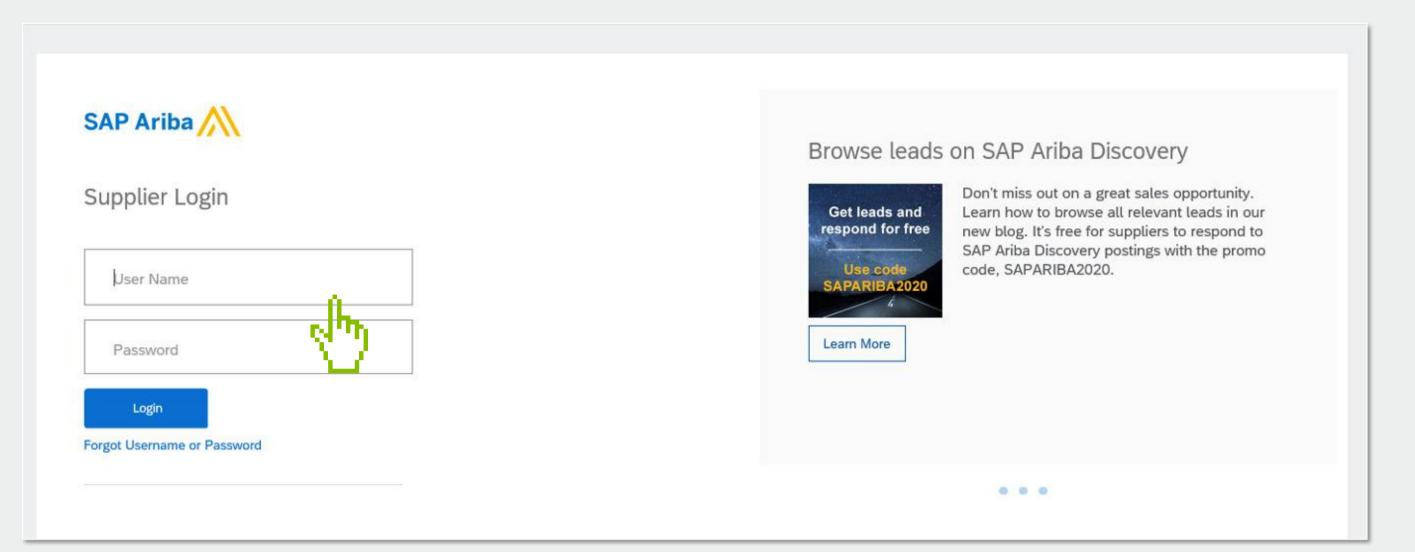
**REGISTRATION** 

SUPPLIER LOG IN



**REGISTRATION** 

SUPPLIER LOG IN




SONAE) ARAUCO

After clicking **Log in,** you will be redirected to Ariba Network access page.

You should provide your already existant username and password.

**REGISTRATION** 

SUPPLIER SIGN UP



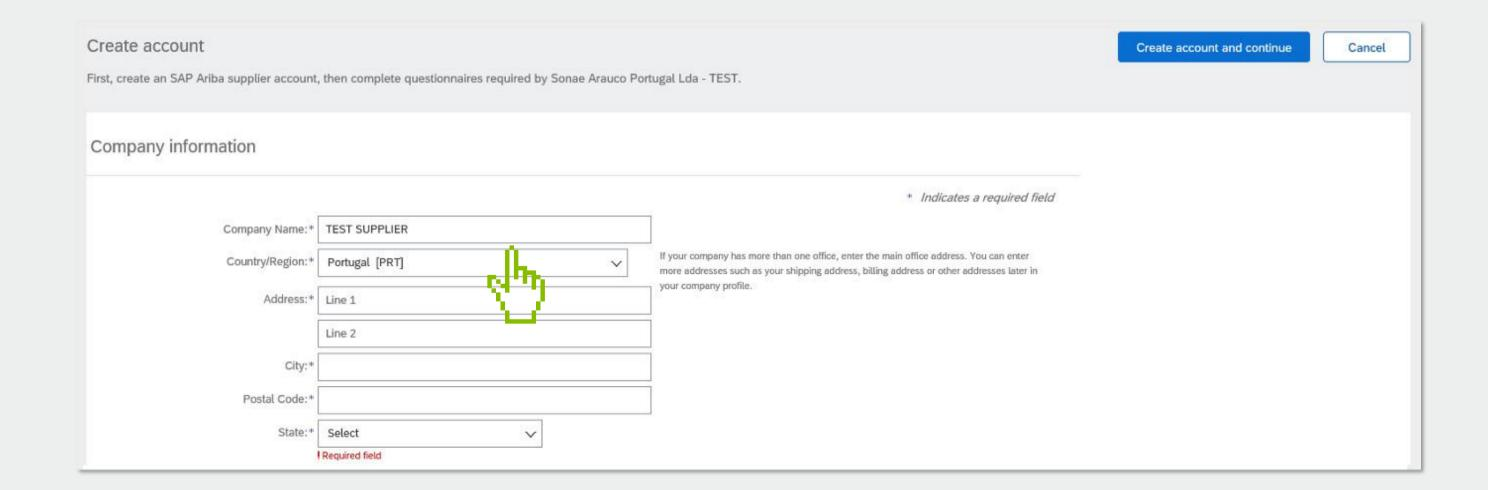
**REGISTRATION** 

SUPPLIER SIGN UP

To start the Ariba
Network account
creation process please
fill in the **Company Information** fields.

Those fields marked with an asterisk\* are mandatory.





**REGISTRATION** 

SUPPLIER SIGN UP

Fill in **User Account Information** fields.

Those fields marked with an asterisk\* are required fields.



User account information			
			* Indicates a required field
Name:*	Contact	Supplier	SAP Ariba Privacy Statement
Email:*	diana.freitas@sonaearauc	o.com	
	Use my email as my user	name	
Username:*	contact-supplier@sonaea	rauco.com	Must be in email format(e.g john@newco.com) (i)
Password:*	Enter Password		Passwords must contain a minimum of eight characters including upper and lower case letters, numeric digits, and special characters. (i)
	Repeat Password		
Language:	English	~	The language used when Ariba sends you configurable notifications. This is different than your web b
Email orders to:*	diana.freitas@sonaearauc	o.com	Customers may send you their orders through Ariba Network. To send orders to multiple contacts in your organization, create a distribution list and enter the email address here. You can change this anytime.

**REGISTRATION** 

SUPPLIER SIGN UP

Add or browse

Product and Service
Categories you provide
and also Ship-to or
Service Locations
you have.

Accept the **Terms**of **Use** and **Privacy Statement** by checking the box.

Click Create account and Continue to proceed to the Sourcing Event you were invited to.



Tell us more about your busines	SS				
Product and Service Categories:*	Enter Product and Service Categories	Add -or- Browse			
Ship-to or Service Locations:*	Enter Ship-to or Service Location	Add -or- Browse			
Tax ID:	Optional	Enter your Company Tax ID number.			
Vat ID:	Optional	Enter your company's five to twelve-digit value added tax identification number. Do not enter dashes.			
DUNS Number:	Optional	Enter the nine-digit number issued by Dun & Bradstreet. By default, DUNS number is appended with "-T" in test account. (i)			
isibility settings on the Company Profile page after you has by clicking the Create account and continue button, you ex where you are located to Ariba and the computer systems of you have the right to access and modify your personal data	ve finished your registration.  pressly acknowledge and give consent to Ariba for your data entered into this  on which the Ariba services are hosted (located in various data centers globally  a from within the application, by contacting the Ariba administrator within your  are a Russian citizen residing within the Russian Federation, You also expressl	repanies. If you want to hide your company profile, you can do so anytime by editing the profile system to be transferred outside the European Union, Russian Federation or other jurisdiction, in accordance with the Ariba Privacy Statement, the Terms of Use, and applicable law.  In accordance with the Ariba Privacy Statement, the Terms of Use, and applicable law.  In accordance with the Ariba Privacy Statement, the Terms of Use, and applicable law.  In accordance with the Ariba Privacy Statement, the Terms of Use, and applicable law.  In accordance with the Ariba Privacy Statement, the Terms of Use, and applicable law.			
I have read and agree to the Terms of Use	ment				

**REGISTRATION** 

SUPPLIER SIGN UP You will receive an email notification with your ID and username for the Ariba Commerce Cloud.

Now, you can log in and participate to the Sonae Arauco Sourcing Events you were invited to.



#### Welcome to the Ariba Commerce Cloud

Your registration process on the Ariba Commerce Cloud for TEST SUPPLIER is now complete.

Your organization's account ID: AN01590840315-T

Your username: contact-supplier@sonaearauco.com

As the account administrator for this account, make sure to keep your username and password in a secure place. Do not share this information.

If you registered after receiving an invitation from an Ariba On Demand Sourcing buyer, you can now access and participate in the buyer's sourcing events. The Seller Collaboration Console provides a centralized location for you to manage all your Ariba On Demand Sourcing events and buyer relationships.

Ariba On Demand Sourcing buyers might request that you complete additional profile information as part of their Supplier Profile Questionnaire. When you access customer requested fields for a specific buyer, you will see a pop-up page with that buyer's name; that page contains the buyer's customer requested fields.

You can immediately perform administrative and configuration tasks such as creating users and completing your company profile. If account administration is not part of your job responsibility, you can transfer the administrator role at any time to another person in your organization whose responsibilities are more in line with account administration.

#### Good to Know:

Your Ariba Commerce Cloud account provides a central access point to the seller-facing capabilities of the following Ariba solutions:

- Ariba Discovery<sup>™</sup> (Leads)
- Ariba Sourcing<sup>™</sup> (Proposals)
- Ariba Contract Management<sup>™</sup> (Contracts)
- Ariba® Network (Orders & Invoices)

You can start using Ariba Discovery immediately and begin receiving notifications when business opportunities matching your commodities are published.

Access to the Ariba Sourcing and Ariba Contract Management solutions requires an invitation from a buyer organization using one of these solutions.

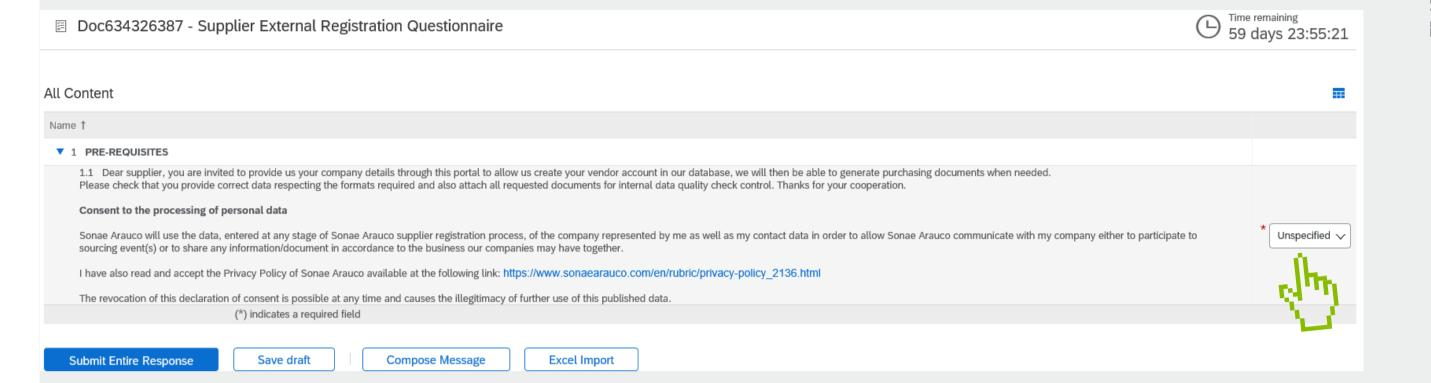
**REGISTRATION** 

SUPPLIER EXTERNAL QUESTIONNAIRE



**REGISTRATION** 

SUPPLIER EXTERNAL QUESTIONNAIRE

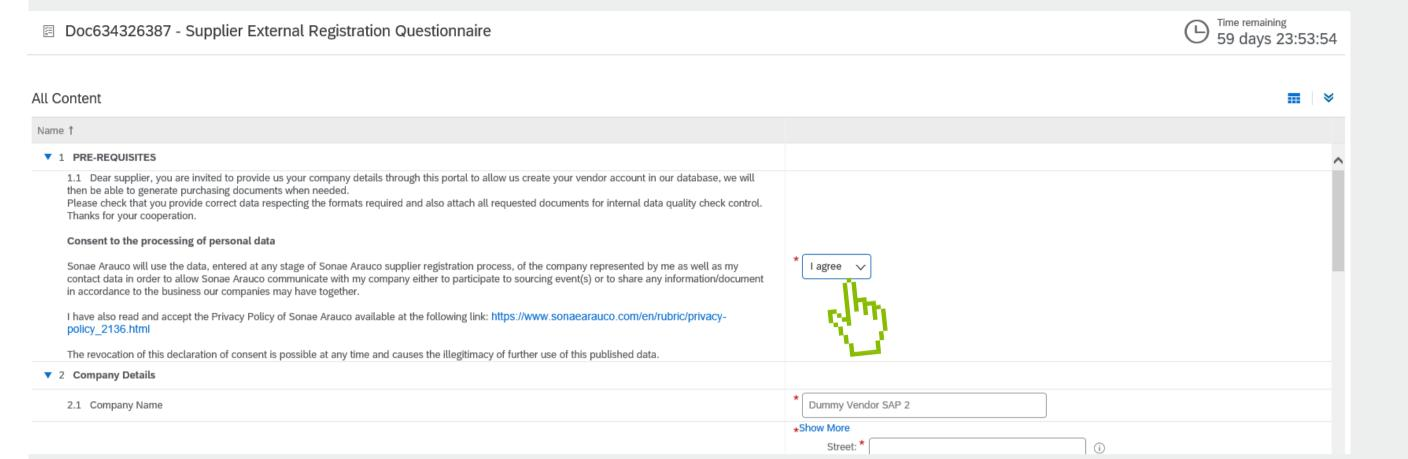




After login-in, you
will have access
to the Supplier
External
Registration
Questionnaire.
In this first
screen you can
accept/decline to
answer.

**REGISTRATION** 

SUPPLIER EXTERNAL QUESTIONNAIRE



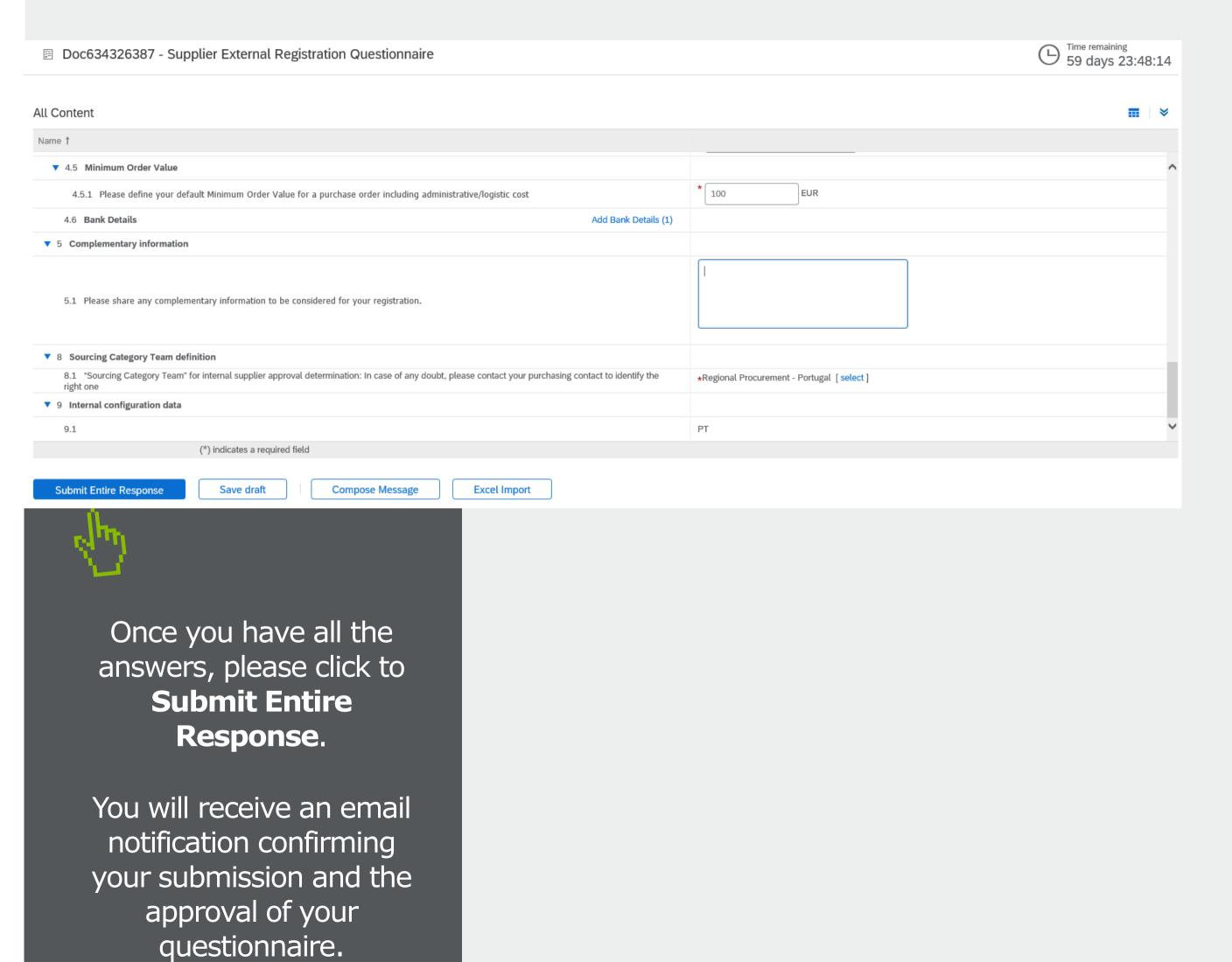


To be able to check and submit all the information, you must first agree with the prerequisites.

All fields marked with \* are mandatory.

#### **REGISTRATION**

SUPPLIER EXTERNAL QUESTIONNAIRE





**REGISTRATION** 

**FAQs** 



**REGISTRATION** 

**FAQs** 



What are the compatible browsers?



#### **Supported browsers:**

Microsoft Internet Explorer 11 Chrome 63.0.3 Safari 11.0.2 Firefox 47.0.1

**REGISTRATION** 

**FAQs** 

How do I register a new account?



Your company may register an account on the SAP Ariba Network by visiting Ariba Network website <a href="http://supplier.ariba.com">http://supplier.ariba.com</a> and clicking Register Now.



You will then be taken through the 3-step registration process as follows:

- 1.Enter your **Company Information.** Please note only fields marked with an asterisk (\*) are required.
- 2.Enter the **User account information.** Please note only fields marked with an asterisk (\*) are required.
- 3.Review the information on the page, check the box I have read and agree to the Terms of Use and the SAP Ariba Privacy Statement at the bottom of the page and click Register.

You will be taken to a page that says, **Thank you for registering on SAP Ariba Network** and receive an activation e-mail once you have successfully registered your account.

**REGISTRATION** 

**FAQs** 

How do I register a new account through an email?



If you received an email invitation from a buying organization, click the link in the email message. When Ariba Network shows the welcome page, do one of the following:

If you already have an account, click **Log in.** 

If you don't already have an account, click **Sign up.** 



If you received a purchase order welcome letter that contains a temporary ID and secure code, you can use a web browser to go to the web address contained in the welcome letter.

Enter your temporary ID and secure code to activate the account. After you activate your account, the temporary ID becomes your username.

If you received a purchase order or other first-time document from your customer, click the action button in the email, such as **Process order.** 

From the landing page, choose

Sign up to register a free, light account, or choose Log in to add the document to your existing Ariba Network account.

**REGISTRATION** 

**FAQs** 

What are the common issues when registering an account?



Duplicate username: You can access your existing account or create a new user account with a unique username by deselecting the Use my email as my username box under the Email field. Your username does not need to match your email address.



Duplicate D-U-N-S (Data Universal Numbering System) number: You can leave the DUNS Number field empty during registration or contact the administrator of the account that already uses the same number.

Account already merged when registering with an existing account: This occurs when you try to link to a sourcing buyer with an account that is already used on the buyer's site. You can contact your buyer to find the linked account and deactivate any duplicate account(s). Alternatively, you can create a new account.

password expected when registering with an existing account: This occurs when you try to link to a sourcing buyer with an account that is different from the accounts used by others in your company. You can try to find the existing account by contacting your colleagues and/or the buyer. Alternatively, you can create a new account.

Error: "There has been an issue connecting to the Sourcing Server. Please try to connect to the service later.": If you experience this error repeatedly, there is a conflict between information in the registered account and in the sourcing buyer's site. Your buyer might have some of your account information stored in a different account.

**REGISTRATION** 

**FAQs** 

Having trouble logging in?



If you do not know your password or username then click **Having trouble logging** in? to begin the reset process.

Otherwise there are several reasons why you may not be able to log into your Ariba Network account.



Here is a list of links to troubleshoot common login issues:

I did not receive the password reset email

My account is locked

The password reset link is expired

I can't access the former administrator's account

I received an ANERR login error

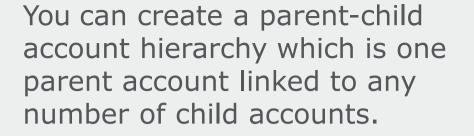
If you still can't access your account, you can contact <a href="#square">SAP</a>
<a href="#Ariba Customer Support">Ariba Customer Support</a> directly.

**REGISTRATION** 

**FAQs** 



Can I merge two separate accounts with different AN IDs?



This allows the parent account in the hierarchy to manage information not only for that account, but also for the child accounts in the hierarchy.





It is not possible to merge two accounts that have different Ariba Network IDs.

Instead, you can create an account hierarchy. While this does not combine the two accounts into one, it allows you to better manage multiple accounts.

**REGISTRATION** 

**FAQs** 

How can I create a parent-child account hierarchy?



- 1. In the upper-right corner of the application, click your initials > **Settings.**
- 2. Click Account Hierarchy.
- 3. Click Link Accounts.
- 4. Click **Request link with other accounts** if you do not know the administrator login credentials for the account you wish to link



(or use the **Username** and **Password** fields to enter those credentials if you do).


If you select **Request link**with other accounts, you will
then be prompted to complete
additional information to find the
correct account.

- 1. Enter the Company Name, ANID, or DUNS Number to search for accounts, or click Recommended Accounts at the top.
- 2. Click **Review Profile** to the right of any account in the search results.
- 3. Click **Link as My Child** or **Link as My Parent** depending on which applies.
- 4. Enter a comment and click **Send Request.**

If you have the required permissions and do not see the **Settings and Account Hierarchy** section under your initials, click the icon instead.

**REGISTRATION** 

SAP ARIBA
OFFICIAL LINKS



**REGISTRATION** 

SAP ARIBA
OFFICIAL LINKS

#### **Video and Manual**

To help you through this transition we have established a dedicated team to answer any of your questions or concerns:

ariba.support@sonaearauco.com

More information about Ariba and frequently asked questions can be found by clicking here.



To check an Official SAP Ariba video, please click in the arrow.



To check an Official SAP Ariba manual, please click in the manual icon.



